

## LET THERE BE**DESIGN.**

#### **FEATURES**

- Premium 304 Grade Stainless Steel
- Solid Mount Construction
- Concealed Installation Hardware
- Solid End Cap provided for side opposite to the door for a seamless look





Medium Rosette (Dia 1 1/4")

Large Rosette (Dia 1 1/2")

Single Knob shown with a Medium Rosette



### **COLLECTION FOREST**

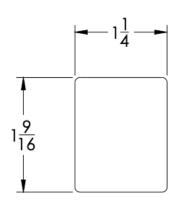
#### SINGLE KNOB

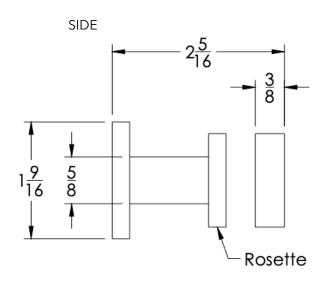
Model		Product	Finishes Available
FRS-KNS <u>XX-XX</u>		Single Knob	Multiple finishes available. Over 23 finishes to choose from.
finishes	Polished (-P)	Antique Copper (-ACOP)	Polished Gold (-PGLD)
	Brushed (-B)	Polished Brass (-PBRS)	Brushed Copper (-BCOP)
	Brushed Gold (-BGLD)	Matte White (-WHT)	Brushed Rose Gold (-BRGD)
	Matte Black (-BLK)	Brushed Modern Bronze (-BMBRZ)	Brushed Black (-BRBLK)
	Oil Rubbed Bronze (-ORB)	Glossy White (-GWHT)	Polished Black (-PBLK)
	Brushed Brass (-BBRS)	Polished Rose Gold (-PRGD)	Antique Nickel (-ANKL)
	Brushed Bronze (-BBRZ)	Unlacquered Brass (-UBRS)	Black Nickel (-NKBL)
	Antique Brass (-ABRS)	Polished Nickel (-PNKL)	

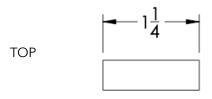


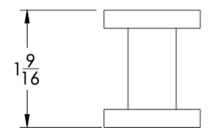
No Rosette	Medium Rosette (Dia 1 1/4")	Large Rosette (Dia 1 1/2")
FRS-KNS-NR	FRS-KNS-MR	FRS-KNS-LR















Medium Rosette (Dia 1 1/4")

Large Rosette (Dia 1 1/2")

# **Installation Notes**: Diameter of glass hole for installation is as follows:

- For Medium Rosette(-MR) and Large Rosette (-LR) the hole diameter is  $1/2^{\prime\prime}$
- For No Rosette (-NR) the hole diameter is 5/16"

Standard hardware supplied can accommodate glass thicknesses 1/4" to 1/2". Please contact us for custom hardware in case glass thickness exceeds 1/2".

#### Dimensions in inches

NOTE: Dimensions subject to change without notice.